Monthly Fact Sheet

NAV - RO 1.263

30th Sep '14

البينيك التوطينيي التعتميانيي ً لدول مجلسُ التعاون الخليجي National Bank of Oman GCC Fund

Manager Comments

Your Fund has completed one year since it started investing on 20th August 2013 after its incorporation on 10th July 2013 with the Capital Market Authority, Oman. Since its inception, the Fund has generated return of 26.3% as on 30th September 2014. On year-todate basis, the Fund has generated return of 21.6%. Your fund managed to end almost flat during the month of September, when the broader S&P GCC Large Midcap Index ended 1.7% lower than its previous monthly close. As highlighted in the Fund's factsheet for the month of July 2014, your Fund remained active in booking profits from high dividend yield positions that has resulted in booking of significant capital gains.

We expect the regional markets to remain volatile with negative bias during the month of October on back of global market correction and cooling off in crude price to levels seen during 2010. After the long Eid holidays, all eyes are on the mammoth USD 6 billion National Commercial Bank IPO in Saudi market that could keep the selling pressure on during October.

Your Fund shall remain active during the upcoming earnings season with an aim to capture opportunities during market corrections, if any.

Top Holdings

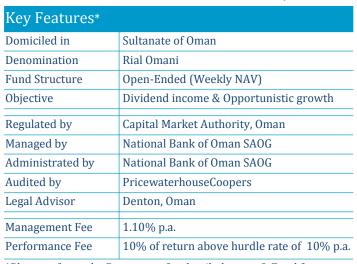
Underlying

Company	Country	Portfolio Weight*		
Emaar Properties	UAE	9.3%		
Abu Dhabi Comm. Bank	UAE	6.4%		
Rabigh Refining	Saudi	5.1%		
*1 1 M 1 W 1 20th C 2014				

^{*}based on Market Value as on 30th Sep 2014

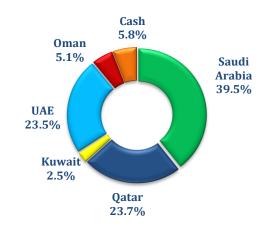
Asset Allocation Strategy

High Dividend Other Equity Opportunistic **Asset Class** Yield Co's **Opportunities Fixed Income** *Up to 20% Up to 100% Up to 30%* Weights GCC based GCC based fixed income GCC based listed equities (Sec. markets & listed equities & IPO's IPO's)

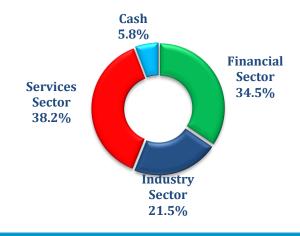


^{*}Please refer to the Prospectus for detailed terms & Fund features.

Geographical Allocation



Sectoral Allocation



National Bank of Oman GCC Fund

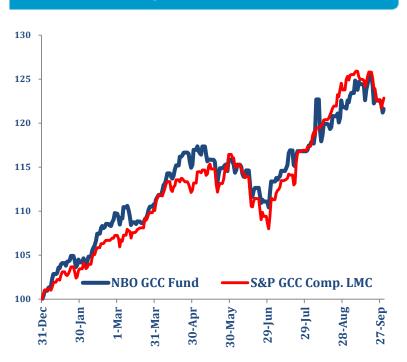


Generating Yield from GCC Markets

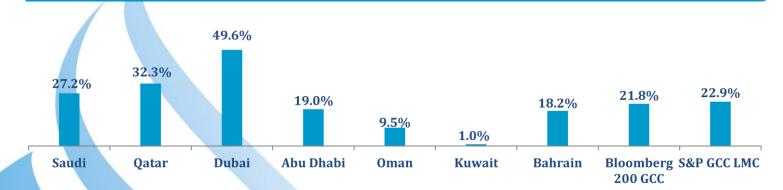
NAV Performance History – Since Inception

	NBO GCC Fund	MSM30 Index	S&P GCC Comp. Large Mid Cap
15 th Aug till 30 th Aug	-0.1%	-2.1%	-3.4%
Sep-13	-0.3%	-0.7%	2.2%
Oct-13	0.2%	0.4%	1.3%
Nov-13	1.7%	0.8%	2.9%
Dec-13	2.2%	1.6%	3.3%
Jan -14	4.2%	3.7%	3.5%
Feb -14	5.3%	0.4%	3.7%
Mar -14	0.9%	-3.6%	2.6%
Apr-14	4.1%	-1.9%	2.1%
May-14	0.5%	1.9%	3.6%
June -14	-4.7%	2.2%	-7.3%
July -14	5.9%	2.7%	8.6%
Aug- 14	4.0%	2.3%	6.6%
Sep -14	0.0%	1.6%	-1.7%
Year till Date	21.6%	9.5%	22.9%
Since Inception	26.3%	9.5%	30.6%

Performance during 2014



GCC Market Performance during 2014



For Subscription email us @ GCCFund@nbo.co.om

Fund's Registered Address: P.O.Box 751, Ruwi, P.C.112, Sultanate of Oman,

Disclaimer: This document is not an invitation to make an investment in National Bank of Oman GCC Fund. The information and any disclosures provided herein are in summary form and have been prepared for indicative purpose only and are subject to change and is for circulation within Sultanate of Oman. Any use, distribution, modification, copying, forwarding or disclosure by any person is strictly prohibited. The information and any disclosures provided herein do not constitute a solicitation or offer to purchase or sell any security or other financial product or instrument.

A Fund Managed & Administered by

